

MINI EXCAVATOR | 8026 CTS

Operating weight: 2867kg (6321lb) Net engine power: 16.6kW (22.3hp)




MINI BUT MIGHTY.

NO ONE KNOWS BETTER THAN JCB HOW TO BUILD A ROBUST EXCAVATOR. THE 8026 CTS IS THE PRODUCT OF OUR VAST EXPERIENCE AND KNOW-HOW IN THIS SECTOR. TROUBLE-FREE, SOLID AS A ROCK, BUILT TO LAST. IT MAY BE MINI, BUT IT'S MIGHTY.

High-strength undercarriage.

- 1 The 8026's high-quality 250mm wide tracks with interlocking links perform in the most arduous applications.
- High-strength track legs boast three-piece fabrication to maximise rigidity and improve track retention. Chamfered edges reduce spoil retention and make the undercarriage easier to clean. The 8026 open-centre track frame design also prevents the build up of spoil.
- Our undercarriage features a top mounted roller enhancing track durability.
- A Box section dozer arms provide ultimate strength and robustness for all dozer duties.



Reliable and robust.

- The 8026 features colour coded hydraulic hoses for quick hose identification and boasts the latest industry technology "O-Ring Face Seal" (ORFS) hydraulic fittings providing excellent sealing capabilities.
- Our strong boom cylinder guard gives maximum protection in all applications.
- The 8026's cast tread plate helps to prevent paint damage when accessing the cab.
- Recessed bonnets and doors and a robust rear cast counterweight provide extra damage protection.

Built to last.

JCB state-of-the-art manufacturing is focused 100% on build quality, reliability and durability to maximise service life and machine uptime.

Our in-house paint process guarantees quality and lasting protection.











PRODUCTIVITY REACHES NEW HEIGHTS.

THE OUT-AND-OUT CLASS LEADER WHEN IT COMES TO LIFTING AND STABILITY, COMBINED WITH HIGH TRACTIVE EFFORT, TRACKING SPEED AND PUSHING POWER. THE 8026 CTS TAKES MINI EXCAVATOR PRODUCTIVITY TO NEW HEIGHTS.





Higher, further, deeper.


- 1 Our Maxi-lift dozer ram allows extra lift height even when the dipper is at maximum reach. It also gives excellent load hold performance.
- 28% better lift capacity over the tracks (at maximum reach @ ground level) compared to the ZTS due to the machine's realigned centre of gravity and extra 470mm tailswing.

Tractive effort and manoeuvrability.

The 8026 boasts 12% greater tractive effort than its closest rival with the added benefit of improved spin turn.

Auto kickdown motors sense changes in terrain to maximise travel speed and tractive effort. This improves productivity, reduces operator fatigue and increases tracking speed to 5kph for faster cycle times.

- Light enough to tow behind a 3500kg towing capacity vehicle, the 8026 can be towed wherever you need it.*
- *Depending on local regulations/machine specification, trailer and attachment configurations.













Our new hydraulic block valve allows you to travel in a straight line at the same time as selecting excavator functions, increasing productivity.

Power, performance and stability.

- At the heart of the 8026 is a 18.9kW (gross) Stage V engine developing high torque of 87kN at 1800rpm for ultimate performance and efficiency.
- A solid, stable work platform improves productivity, versatility and operator confidence.

Impressive bucket and dipper tearout performance (23kN and 17kN respectively) coupled with fast cycle times resulting in more done, more quickly.

Superior boom geometry and bucket rotation gives improved soil retention and the ability to dig right up to the dozer.

Versatility.

- The electro-proportional dual control of the auxiliary circuit hydraulics extends the versatility of the machine with a whole range of attachment options.
- The high-flow hydraulic booster (AUX- I) delivers a pump output of 59 I/min and the optimum electro-proportional controlled low-flow circuit (AUX 2) delivers 22 I/min.
- The bucket-to-grab changeover option switches oil flow from the bucket cylinder to an additional set of quick-release auxiliary connectors, extending versatility to specialised attachments, such as hanging rotating grapples.







DESIGNED TO MAKE LIFE EASIER.

MAKING LIFE EASIER MEANS PUTTING THE OPERATOR FIRST. THE 8026 CTS GIVES PRECISION CONTROL IN A SAFE, COMFORTABLE ENVIRONMENT. SERVICING IS QUICK AND SIMPLE AND THE MACHINE IS PROTECTED AGAINST DAMAGE AND THEFT, REDUCING DOWNTIME.

Precision control.

- 1 The 8026 has a two-speed tracking button on the dozer lever that is easy and intuitive to use.
- 2 Our electro-proportional auxiliary thumb control option on the right-hand joystick puts precision control of hydraulic attachments at your fingertips.
- The new hydraulic system results in smooth, controlled, precise and balanced operation of excavator functions via the low effort oil pilot operated servo joysticks.



Comfort and visibility.

- 4 Large lockable toolbox provides a clutter free working area.
- 5 Large spacious operator environment with 50mm extra legroom – compared to ZTS models.

Foldable tracking pedals keep the floor area clutter free and simplify cab cleaning and access.

E Large glass areas and low bonnet profile give excellent all-round visibility, including the front right-hand track. It also means the 8026 doesn't need mirrors to meet EU regulations.

















Maintenance made easy.

- The new hydraulic valve block is easily accessed beneath the side-opening bonnet. All hoses are colour coded for quick and easy identification in the event of accidental damage.
- The 8026's hinged cast tread plate gives simple battery access just use a coin or screwdriver to unlock.
- Pin end greasing makes lubricating the dig end quick and easy.
- A large 56-litre fuel tank reduces downtime and increases productivity (40% more fuel capacity than ZTS models).



All 8026 services, including tracking and dozer, are isolated when the control pod is raised.

11 The optional JCB impact protection front screen shields the operator from flying debris when using breakers.

A hose-burst check valve option sets off an alarm when the safe working load is to be exceeded.

- A Thatcham approved* immobiliser means that insurance rates can be reduced by up to 40%.
- Optional boom and cab worklight guards for maximum protection in hazardous applications.

*UK only









LIVELINK TELEMATICS.

LiveLink telematics helps you monitor and manage your machine fleet remotely anywhere in the world by radically improving the efficiency, productivity, safety and security of all your JCB and non JCB machine fleet.

MACHINE EFFICIENCY: Keep track of your machine's daily activity with regular performance reports which provide information about idle time, location, machine health, error codes for diagnostics, engine utilisation by power band, safety alerts, and fuel consumption. JCB LiveLink ensures machines are kept running for maximum uptime and return on investment.

MACHINE RELIABILITY: Accurate hours and service alerts improve maintenance planning to optimise machine productivity.

MACHINE SECURITY: LiveLink's real time geo-fencing alerts tell you when machines move out of predetermined zones. Curfew alerts inform you of unauthorised usage.



Track the location of any asset via Bluetooth connection.



An after market telematics solution which can be retrofitted to any machine.



COMPLETE CONTROL FOR YOUR FLEET.

LiveLink Fleet enables you to track every aspect of your equipment to maximise efficiency and machine uptime.

GUESS LESS, KNOW MORE: Equipment issues and service reminders are logged as soon as they occur, helping you to react quickly.

YOUR EYES ON THE GROUND: Integrate LiveLink Fleet with the JCB Operator mobile app and data from your operators' daily equipment checks feed instantly into your dashboard.

TOTAL PEACE OF MIND: Operator safety alerts help to ensure machines are being used efficiently and safely.

SMARTER TOOLS. SMARTER DECISIONS: From hours worked to fuel wastage, access custom analytics on your fleet to make smarter decisions, quicker.

EFFORTLESS MEETS PAPERLESS: Access certificates, warranty information, quick start machine guides and manuals.



THEY SPOT IT, YOU KNOW IT.

The JCB Operator app gives you faster, clearer and more accurate information about your fleet, direct from the people using your equipment each day.

STAY IN TOUCH: Get regular checks on your machine with visibility in the LiveLink Fleet portal.

TAILOR YOUR CHECKS: Customise your checklists to suit any application, customer or site.

UPLOAD TO KEEP UPDATED: Upload useful information with photos and comments.

FULLY COMPATIBLE: The JCB Operator app works with non telemetry related machines and assets.

ACCESS ALL INFORMATION: Get access to documentation such as quick start guides.

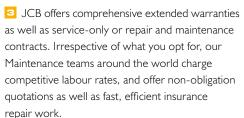
^{*}The individual features of LiveLink Telematics, LiveLink Fleet and Operator App vary per region, engine and machine type.

VALUE ADDED.

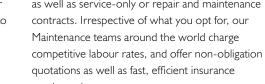
JCB'S WORLDWIDE CUSTOMER SUPPORT IS FIRST CLASS. WHATEVER YOU NEED AND WHEREVER YOU ARE, WE'LL BE AVAILABLE QUICKLY AND EFFICIENTLY TO HELP MAKE SURE YOUR MACHINERY IS PERFORMING TO ITS FULL POTENTIAL.







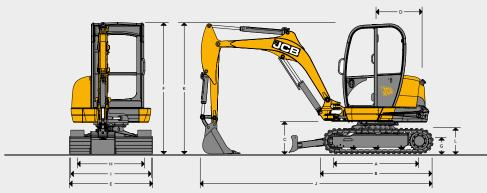
- 1 Our Technical Support Service provides instant access to factory expertise, day or night, while our Finance and Insurance teams are always on hand to provide fast, flexible, competitive quotes.
- The global network of JCB Parts Centres is another model of efficiency; with 18 regional bases, we can deliver around 95% of all parts anywhere in the world within 24 hours. Our genuine JCB parts are designed to work in perfect harmony with your machine for optimum performance and productivity.





Note: JCB LIVELINK and JCB extended warranty packages may not be available in your region, so please check with your local dealer.

STATIC DIMENSIONS



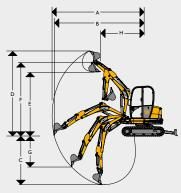
Mad	chine model		8026 CTS
Α	Sprocket idler centres	mm	1440
В	Undercarriage overall length		1870
С	Kingpost clearance	mm	528
D	Tailswing radius	mm	1220
Ε	Overall width of superstructure	mm	1550
F	Height over cab	mm	2400
G	Ground clearance	mm	270
Н	Track gauge	mm	1252
-1	Width over tracks	mm	1502
J	Transport length	mm	4080
Κ	Transport height	mm	2400
L	Track height	mm	455

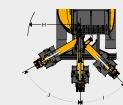
ENGINE		
Model		403J-17 Stage V
Fuel		Diesel
Cooling		Water cooled
Gross power	kW (hp) @ 2800 rpm	18.9 (25.3)
Net power	kW (hp) @ 2800 rpm	16.6 (22.3)
Gross torque	Nm @ 1800 rpm	87.2
Net torque	Nm @ 1800 rpm	81.6
Displacement	СС	1662
Gradeability	degrees	30
Starter motor	kW (hp)	2 (2.68)
Battery	volt/Ah	12/65
Alternator	amps	65

UNDERCARRIAGE			
No. of bottom rollers		3	
Track width	mm	250	
Ground bearing pressure	kg/cm²	0.40	
Ground clearance	mm	270	
Track tensioning		Grease	
Travel speed – low	kph	2.5	
Travel speed – high	kph	4.9	
Tractive effort	kN	25	

HYDRAULIC SYSTEM		
Pump		2 Variable & 1 Gear
Nominal output @ 2250 rpm	lpm	96
Excavator/track main relief	bar	235
Slew main relief	bar	190
Auxiliary hydraulic flow	litres	59
Hydraulic motors		Piston

WORKING RANGE





	Boom length	mm	2130
	Dipper length	mm	1300
Α	Maximum digging reach	mm	4770
В	Maximum digging reach on ground	mm	4660
С	Maximum digging depth – dozer up	mm	2740
	Maximum digging depth – dozer down	mm	3050
D	Maximum digging height	mm	4495
Ε	Maximum dump height	mm	3220
F	Maximum height to dipper nose pivot pin	mm	3830
G	Maximum vertical wallcut depth	mm	2080
Н	Minimum front swing radius (no offset)	mm	2045
	Minimum front swing radius (fully offset)	mm	1870
-1	Boom swing left	degrees	45
J	Boom swing right	degrees	60
	Bucket rotation	degrees	189
	Dipper rotation	degrees	119
	Bucket tearout	kN	23
	Dipper tearout	kN	17
	Slew speed	rpm	9.6

LIFT CAPACITIES - Standard dozer, 250mm rubber tracks, 1300mm dipper, no bucket.																
		Reach from slew centre														
Load Point	Load Point 2.5m			3.0m			3.5m			4.0m			Capacity at ma	ximum reach		
												<u> </u>				
Height	Dozer up	Dozer down		Dozer up	Dozer down		Dozer up	Dozer down		Dozer up	Dozer down		Dozer up	Dozer down		
m	kg	kg	kg	kg	kg	kg	kg	kg	kg	kg	kg	kg	kg	kg	kg	mm
2	588*	588*	588*	584*	584*	584*	594*	594*	458	-	-	-	424	614*	394	3900
1.5	778*	778*	778*	689*	689*	689*	494*	646*	452	389	637*	371	389	637*	371	4000
1	786	1005*	718	586	806*	543	482	713*	439	388	660*	365	388	660*	365	4000
0.5	752	1142*	696	596	918*	542	464	769*	437	381	689*	369	381	689*	369	4000
Ground Level	742	1255*	676	576	983*	524	461	812*	433	-	-	-	401	734*	377	3900
-0.5	695	1240*	649	566	1002*	515	465	801*	428	-	-	-	437	754*	405	3650
-1	711	1179*	649	566	940*	524	-	-	-	-	-	-	475	787*	453	3350

Lift capacity front and rear.

Lift capacity full circle.

- 1. Lifting capacities are based on ISO 10567, that is: 75% of minimum tipping load or 87% of hydraulic lift capacity, whichever is the less. Lifting capacities marked* are based on hydraulic capacity.
- 2. Lift capacities assume that the machine is on firm, level ground and equipped with an approved lifting point.
- 3. A bucket must be fitted when lifting, the weight of this bucket must be deducted from the above lift capacities.
- 4. Lift capacities may be limited by local regulations. Please refer to your dealer.

OPERATOR ENVIRONMENT		
Cab/canopy height	mm	1517
Cab/canopy length	mm	1205
Cab/canopy width	mm	980
Door aperture width	mm	532
SERVICE CAPACITIES		
Fuel tank	litres	56
Engine coolant	litres	8.5
Engine oil	litres	4.5
Hydraulic system	litres	71
Hydraulic tank	litres	45
DOZER BLADE		
Max height (above ground)	mm	333
Dig depth (below ground)	mm	405
Approach angle	degrees	31
Width	mm	1550
Height	mm	268
Reach in front of tracks	mm	342

EEC NOISE LEVELS (95/27/EC DYNAMIC)			
Cab / canopy external	dB (LwA)	94	
Cab internal	dB (LpA)	78	

MACHINE WEIGHTS			
Operating weight*	kg	2867	
With canopy	kg	- 100	
With steel tracks	kg	+ 84	


^{*}Operating weight to ISO 6016 including cab, rubber tracks, standard dipper, 300mm bucket, full tanks and a 75kg operator.

STANDARD EQUIPMENT	ROPS & TOPS certified canopy, full audio/visual w
	lockable toolbox, 12v power socket, lifting points,

varning systems, slew travel lock, control isolator, internal , 250mm short pitch rubber tracks, ISO servo controls, static seat, track pedals, boom ram protection, maxi-lift dozer blade, I 300mm dipper, auto kickdown track motors, in cab stowage facility, battery isolator (EU only).

OPTIONAL EQUIPMENT

ROPS & TOPS certified fully glazed cab (includes heater, interior light, foldback door, gas strut assisted front screen), suspension seat, 250mm steel tracks, electro-proportional thumb controlled auxiliary, dual pattern controls (ISO/SAE change-over), cab/canopy mounted worklights, single acting auxiliary circuit, double acting auxiliary circuit, engine fan guard, FOPS roof guard, mirror, toolkit, radio, biodegradeable hydraulic oil, sunblind (cab builds), battery isolator, Datatag (UK only), travel alarm, immobiliser, hose burst check valves on boom, dipper and dozer, 100mm dipper, digging buckets (230mm to 600mm), 1000mm ditching/grading bucket, hydraulic breakers, earthdrill, mechanical quickhitch, bushed king post.



ONE COMPANY, OVER 300 MACHINES.

Your nearest JCB dealer

MINI EXCAVATOR 8026 CTS

Operating weight: 2867kg (6321lb) Net engine power: 16.6kW (22.3hp)

JCB Sales Limited, Rocester, Staffordshire, United Kingdom ST14 5JP.
Tel: +44 (0)1889 590312 Email: salesinfo@jcb.com
Download the very latest information on this product range at: www.jcb.com

©2009 JCB Sales. All rights reserved. No part of this publication may be reproduced, stored in a retrieval system, or transmitted in any form or by any other means, electronic, mechanical, photocopying or otherwise, without prior permission from JCB Sales. All references in this publication to operating weights, sizes, capacities and other performance measurements are provided for guidance only and may vary dependant upon the exact specification of machine. They should not therefore be relied upon in relation to suitability for a particular application. Guidance and advice should always be sought from your JCB Dealer. JCB reserves the right to change specifications without notice. Illustrations and specifications shown may include optional equipment and accessories. The JCB logo is a registered trademark of JC Bamford Excavators Ltd.

